#### Department of Consumer Affairs

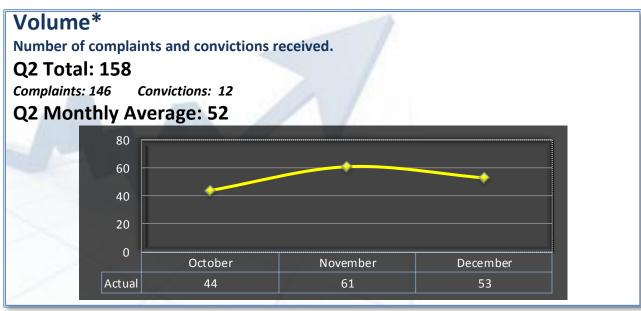
# Veterinary Medical Board of California

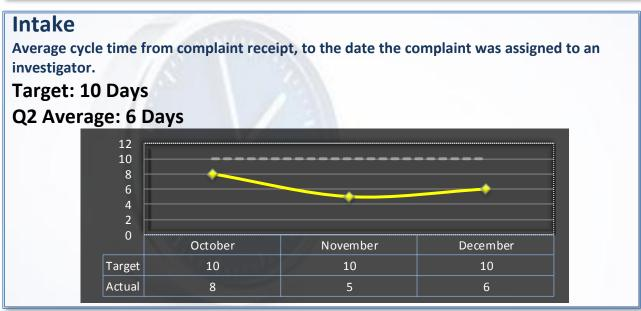
#### **Performance Measures**

**Q2 Report** (October - December 2010)

To ensure stakeholders can review the Board's progress toward meeting its enforcement goals and targets, we have developed a transparent system of performance measurement. These measures will be posted publicly on a quarterly basis.

In future reports, the Department will request additional measures, such as consumer satisfaction. These additional measures are being collected internally at this time and will be released once sufficient data is available.





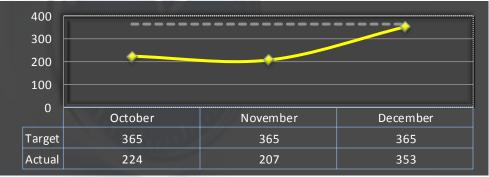
<sup>\*&</sup>quot;Complaints" in these measures include complaints, convictions, and arrest reports.

#### **Intake & Investigation**

Average cycle time from complaint receipt to closure of the investigation process. Does <u>not</u> include cases sent to the Attorney General or other forms of formal discipline.

Target: 365 Days

Q2 Average: 255 Days\*



### **Formal Discipline**

Average number of days to complete the entire enforcement process for cases resulting in formal discipline. (Includes intake and investigation by the Board, and prosecution by the AG)

Target: 730 Days Q2 Average: N/A

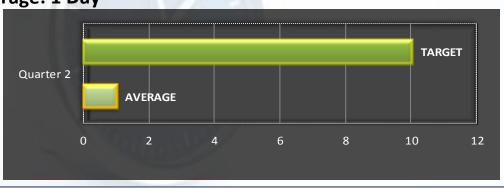
This measure will be reported on an annual basis.

0

#### **Probation Intake**

Average number of days from monitor assignment, to the date the monitor makes first contact with the probationer.

Target: 10 Days Q2 Average: 1 Day



<sup>\*</sup>The Board utilizes the Department of Investigations for some cases. This average includes their investigation cycle time.

## **Probation Violation Response**

Average number of days from the date a violation of probation is reported, to the date the assigned monitor initiates appropriate action.

Target: 5 Days Q2 Average: N/A

The Board did not handle any probation violations this quarter.